
lightbox

Cajas de luz retroiluminadas para que tu mensaje brille como nunca









panoramic® lightbox

More than a lightbox: a complete backlit booth solution



anoramic $^{ ext{B}}$ full visual system is a booth solution that is 100% dedicated to image. With no visible rofles, its structure fades to the background to showcase your message.

Panoramic lightbox is a next generation backlit lightbox that increases the visual impact of your booth when integrated.

It offers homogeneous lighting, and graphics attach to the structure easily with silicone edging to make set up and dismantling quick and easy.

FIVE REASONS TO CHOOSE PANORAMIC LIGHTBOX

AESTHETICALLY-PLEASING: The graphics are printed on light-diffusing fabric, which provides optimal color rendering. The LED optics are specially made for homogeneous light diffusion.

EFFECTIVE: The extremely thin frame edge means that only your graphic is visible, while interchangeable graphics make the solution easily adaptable to your ever-changing communication needs.

LIGHTWEIGHT: Its aluminum profiles and graphics printed on the fabric make this solution lightweight and easily transportable: a 1×2 m / 39" $\times 79$ " lightbox weighs less than 20 kg / 44 lbs.

QUICK AND EASY SET-UP: A Panoramic lightbox can be quickly set up by anyone using the Allen key supplied with the kit.

DURABLE: It features an eco-conscious lighting system and low energy consumption (60W for a 1 x 2 m lightbox).



LED light strips



#BACKLIT BOOTH




#WALL FRAME



#LIGHTED CEILING



#CEILING HANGING



#MOOD CORNER







SPECIFICATIONS



PROFILES

Single-sided profile (x3) – 8 cm / 3.14" linear density: 1,4 kg / ml / 3.09 lbs/Lft Double-sided profile (x4) - 12 cm / 4.72" 1,88 kg / ml / 3.97 lbs/Lft Anodized gray or white.

LED LIGHTS

Strips of 3 or 5 LED lights Cree brand

Wattage of each LED light: 2W

Voltage: 24V DC

Color temperature: 6,500 K (+-500 K) MTBF (estimated lifetime): 20,000 hours


One-year guarantee

TRANSFORMER

Wattage
60W - 150W
Input
AC 170 ~ 264 V 50/60 Hz
Output
24V DC
CE / RoHS certified
One-year guarantee







Double-sided frame

